

Disclaimer and Forward-looking Statements



These presentation materials and the accompanying verbal presentation (together, the Presentation Materials) have been prepared by Siren Gold Limited ACN 619 211 826 (Company).

These Presentation Materials are for information purposes only. The Presentation Materials do not comprise a prospectus, product disclosure statement or other offering document under Australian law (and will not be lodged with the Australian Securities and Investments Commission) or any other law. The Presentation Materials also do not constitute or form part of any invitation, offer for sale or subscription or any solicitation for any offer to buy or subscribe for any securities nor shall they or any part of them form the basis of or be relied upon in connection therewith or act as any inducement to enter any contract or commitment with respect to securities. These Presentation Materials do not constitute an offer to sell or a solicitation to buy, securities in the United States of America.

The Presentation Materials are not investment or financial product advice (nor tax, accounting, or legal advice) and are not intended to be used for the basis of making an investment decision. Recipients should obtain their own advice before making any investment decision.

Certain statements contained in the Presentation Materials, including information as to the future financial or operating performance of the Company and its projects, are forward looking statements. Such forward looking statements: a) are necessarily based upon several estimates and assumptions that, while considered reasonable by the Company, are inherently subject to significant technical, business, economic, competitive, political; and social uncertainties and contingencies; b) involve known and unknown risks and uncertainties that could cause actual events or results to differ materially from estimated or anticipated events or results reflected in such forward-looking statements; and c) may include, among other things, statements regarding estimates and assumptions in respect of prices, costs, results and capital expenditure, and are or may be based on assumptions and estimates related to future technical, economic, market, political, social and other conditions.

The Company disclaims any intent or obligation to publicly update any forward-looking statements, whether as a result of new information, future events or results or otherwise. The words "believe", "expect", "anticipate", "indicate", "contemplate", "target", "plan", "intends", "continue", "budget", "estimate", "will", "schedule" and similar expressions identify forward looking statements. All forward looking statements contained in the Presentation Materials are qualified by the foregoing cautionary statements. Recipients are cautioned that forward looking statements are not guarantees of future performance and accordingly recipients are cautioned not to put undue reliance on forward looking statements due to the inherent uncertainty therein.

The Company has prepared the Presentation Materials based on information available to it at the time of preparation. No representation or warranty, express or implied, is made as to the fairness, accuracy or completeness of the information, opinions and conclusions contained in the Presentation Materials. To the maximum extent permitted by law, the Company, its related bodies corporate (as that term is defined in the Corporations Act 2001 (Commonwealth of Australia)) and the officers, directors, employees, advisers and agents of those entities do not accept any responsibility or liability including, without limitation, any liability arising from fault or negligence on the part of any person, for any loss arising from the use of the Presentation Materials or its contents or otherwise arising in connection with it.

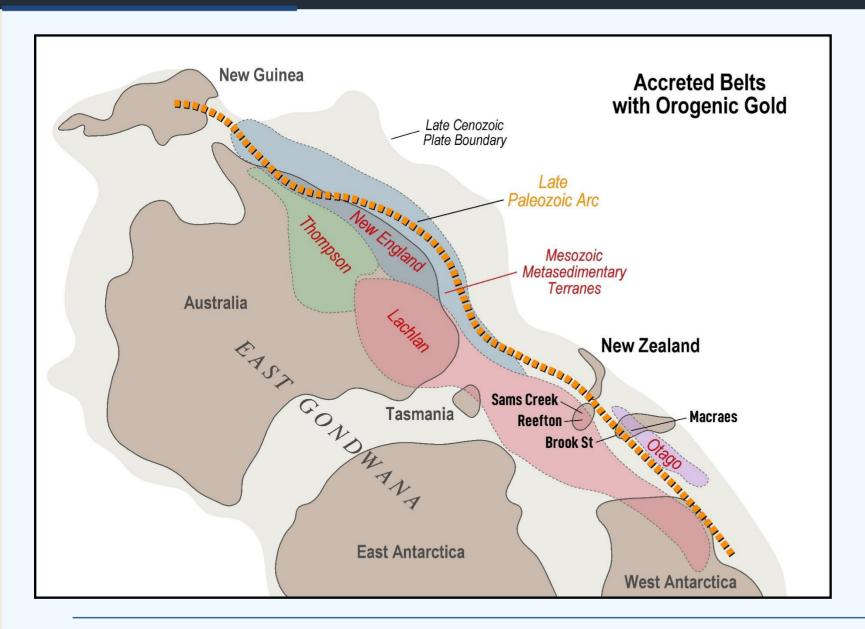
COMPETENT PERSONS STATEMENT

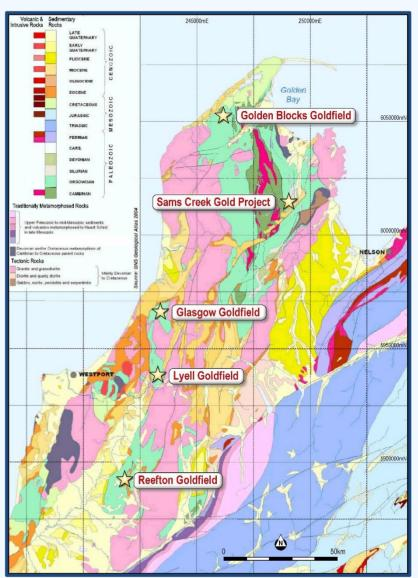
The information contained in this report relating to exploration results, exploration targets and mineral resources has been previously reported by the Company on High-grade Gold intersected on 4km Soil Anomaly at Lyell – 14 October 22; Exceptional high-grade Gold & Stibnite at Auld Creek – 4 October 22; Alexander River Maiden Mineral Resource Estimate – 20 July 22; Siren Expands Exploration Strategy -20 July 22; Big River A2 Shoot extended t 200m – 11 July 22; Another High-grade intersection at Alexander River – 6 July 22; Exciting potential at Sirens Auld Creek Project – 9 Jun 22; Siren Gold Acquires Sams Creek Gold Project – 3 Jun 22; Siren Gold Pegs High Grade Langdons Reef at Reefton – 10 May 22; New 3km Gol Zone Discovered at Lyell – 4 April 22; Spectacular Siren Strike – 2.5m @ 358g/t Au – 31 Mar 22; Compelling Comparisons on Reefton and Fosterville Deposits – 25 March 22; Siren Continues to Intercept high Grade Mineralisation – 17 March 22; New 3km mineralised zone discovered at St George – 16 Feb 22; New Mineralised Shoot Intersected at Alexander River – 16 Dec 21; Scoping Study for Process Plant at Reefton – 28 Oct 21; Siren Significantly Extends Mineralisation at Big River -19 April 21 (Announcements). The Company confirms that it is not aware of any new information or data that would materially affects the information included in the Announcements and, in the case of estimates of mineral resources, released on 20 July 2022 and 5 October 2022, that all material assumptions and technical parameters underpinning the estimates continue to apply and have not materially changed.

Siren Gold – Exploration Presentation 2

Reefton Goldfield New Zealand – Originally part of the Lachlan Fold Belt







Comparison to Reefton and Victorian Goldfields

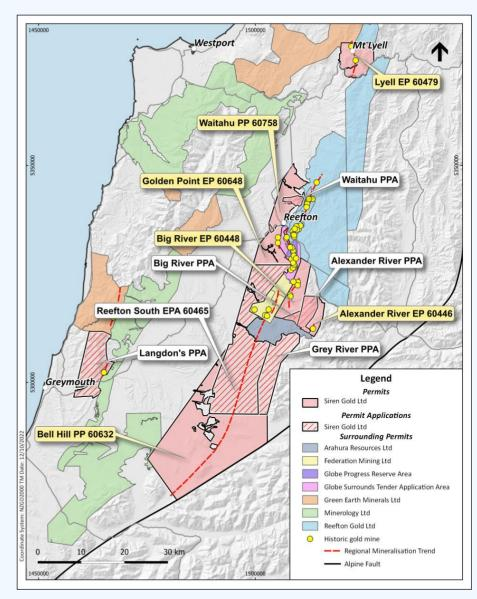


	Bendigo-Balla			
Mineralisation Controls	Bendigo-Ballarat	Fosterville	Reefton Zone	
Age of Host Rocks				
Host Rock Lithology				
Deformation style during Mineralisation				
Ore Types				
Chemical Association				
Mineralised shoots				
Depth of Mineralisation				
	Mesothermal	Epizonal	Epizonal	

Reefton Goldfield, New Zealand – proven high grade mining district

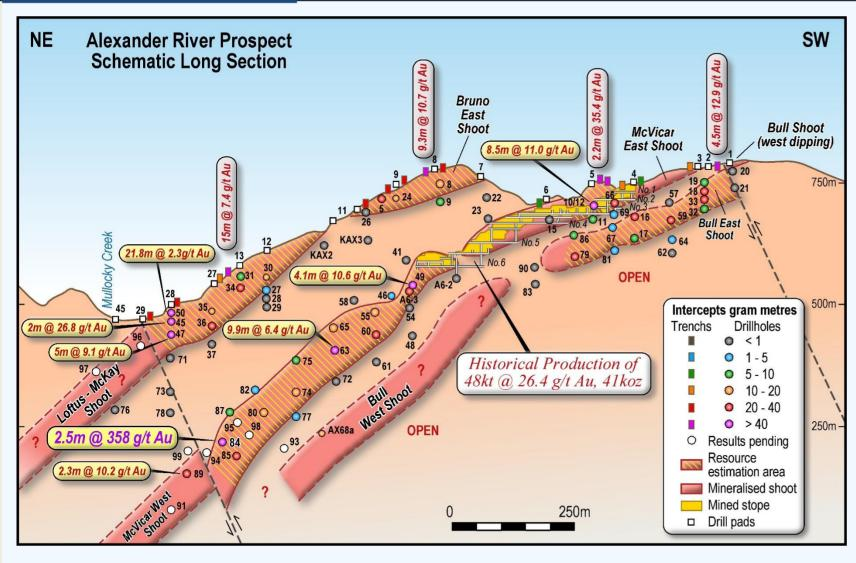


- Underexplored high grade goldfield along a 35km structural corridor
- Historical underground gold production of 2Moz @ 16g/t Au, most mining ceased after WWII
- Siren Gold has a dominant 850km² tenement package with numerous historic high-grade gold mines.
 - Neighbour Reefton Goldfields Limited backed by Eric Sprott and Oliver Lennox-King.
 - Federation Mining Limited developing twin declines at Blackwater, backed by Australian Super.
- Increasing investment in the region, supportive Government and community.



Maiden Resource Estimate - 131koz @ 4.1g/t Au





Note 1: The potential quantity and grade of this Exploration Target is conceptual in nature as there has been insufficient exploration to estimate a Mineral Resource and it is uncertain if further exploration will result in the estimation of a Mineral Resource.



Best drill holes:

- 2.5m @ 358g/t Au
- 8.0m @ 11.0g/t Au
- > 3.0m @ 10.8g/t Au
- 2.0m @ 26.8g/t Au
- 4.1m @ 10.6g/t Au
- > 5.0m @ 8.7g/t Au
- > 2.1m @ 19.3g/t Au

AXDDH084 - McVicar West shoot 2.5m @ 358g/t Au







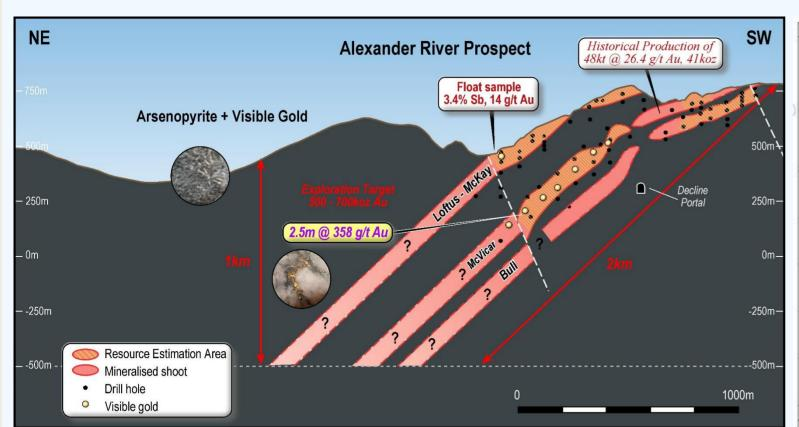


Alexander River – Compared to Blackwater



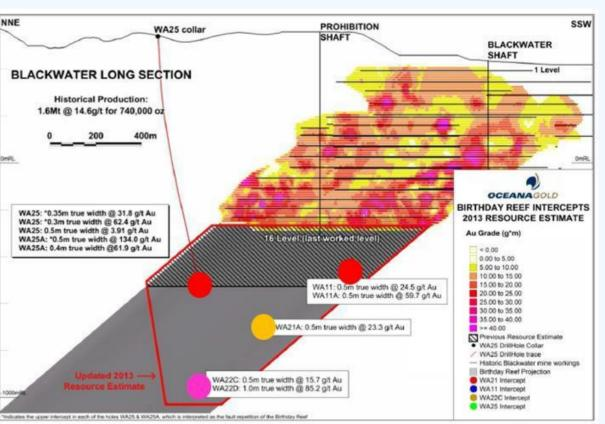
Alexander River

Exploration Target - 500-700koz @ 5-7 g/t Au



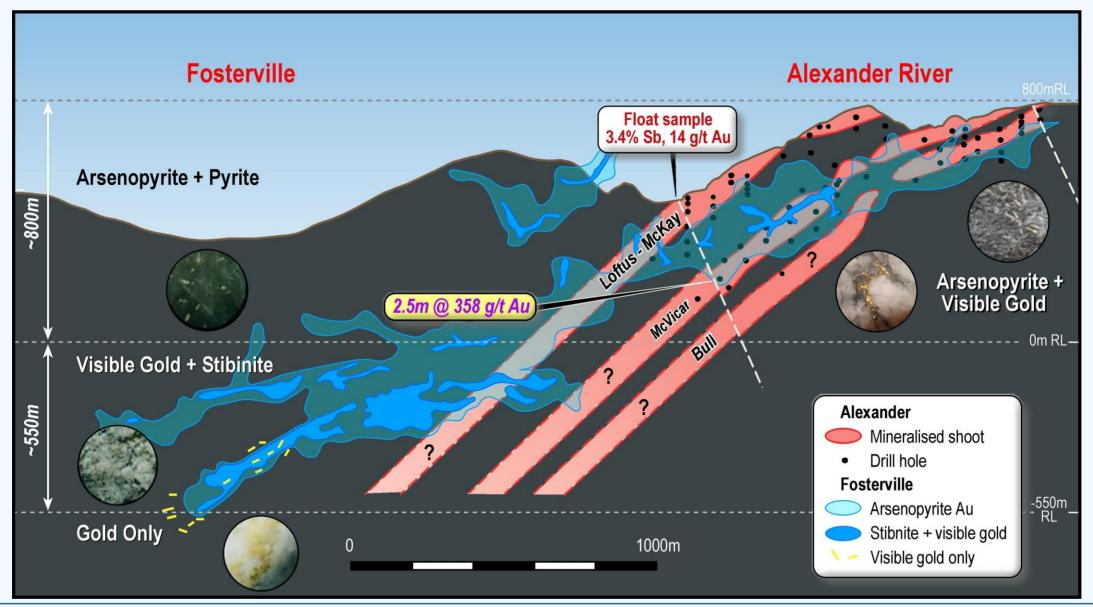
Blackwater (Federation Mining)

Blackwater produced 740koz @ 14.2g/t Au with plans to produce an additional 700koz. (total -1.4Moz Au)



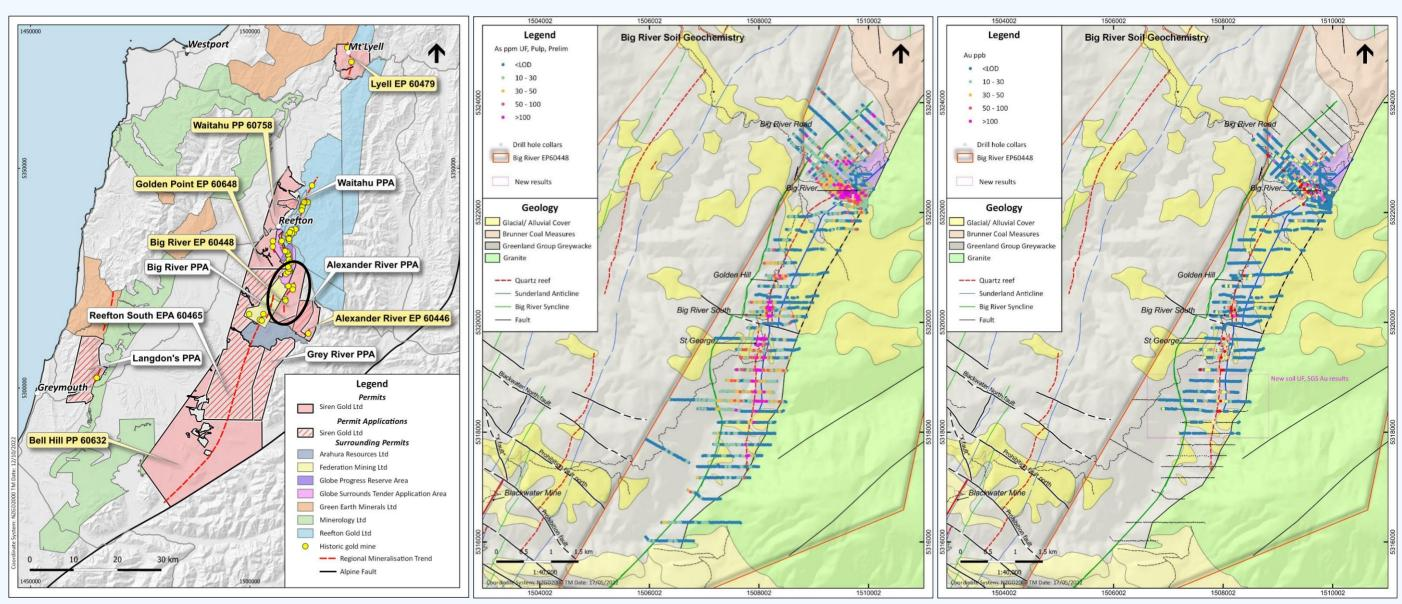
Alexander River compared to Fosterville





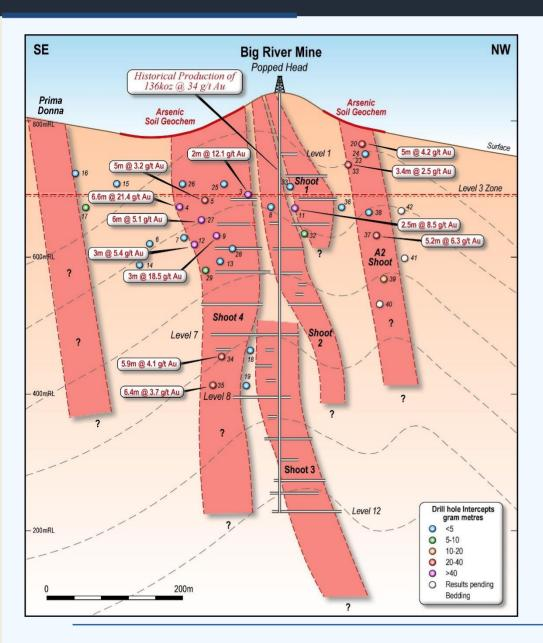
Big River – 4km + Mineralised Zone





Big River Mine – Produced 136koz @ 34.1g/t Au





- Historic Production 136koz @ 34.1g/t Au.
- Mined to 560m, 12 levels, closed in 1942 due to WWII
- Contains massive Stibnite veins high grade gold
- Best drill holes:
 - 6.6m @ 21.4g/t Au Shoot 4
 - > 3.0m @ 18.5g/t Au Shoot 4
 - > 2.0m @ 12.1g/t Au Shoot 4
 - > 6.0m @ 5.1g/t Au Shoot 4
 - > 5.0m @ 4.2g/t Au Shoot 4
 - > 5.0m @ 6.3g/t Au A2 Shoot
 - > 5.0m @ 4.2g/t Au A2 Shoot
 - 2.5m @ 8.5g/t Au Shoot 1



Exploration Target of 100-125koz @ 7-9g/t Au¹. Shoot 4 only

Stibnite — "One of the most critical minerals you have never heard of" David

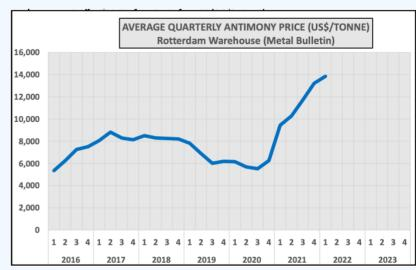
Blackmon





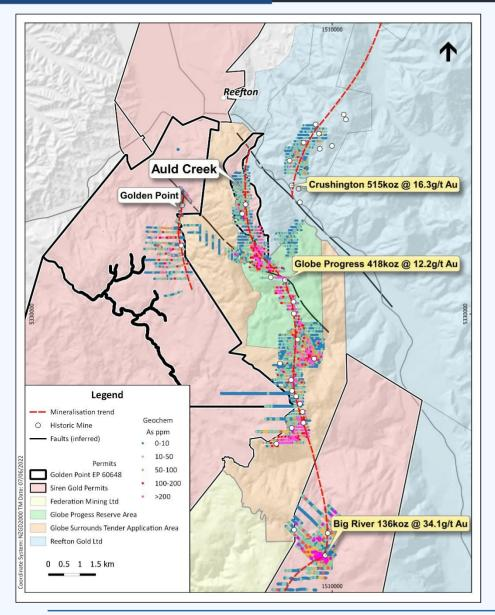


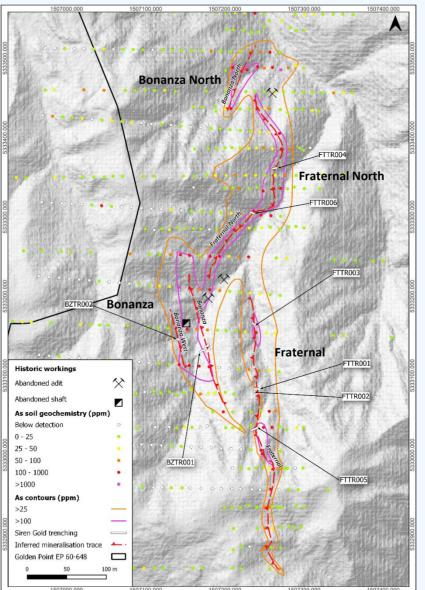
- Antimony is a critical metal of which China and Russia combined produce approximately 82% of current world prodution & features highly on the critical minerals lists of many countries (Australia, USA, Canada, Japan European Union).
- Antimony is critical to the world's energy transition, and to the high-tech industry, especially the semi-conductor and defence sectors.
- Antimony is a critical element in the manufacture of lithium-ion batteries and to the next generation of liquid metal batteries that lead to scalable energy storage for wind and solar power.
- Gold equivalent formula (AuEq = Au g/t + 1.58 × Sb %) used by Mandalay Resources Ltd for the Costerfield mine. The formula is based on a gold price of US\$1,700 per ounce, antimony price of US\$8,500 per tonne.

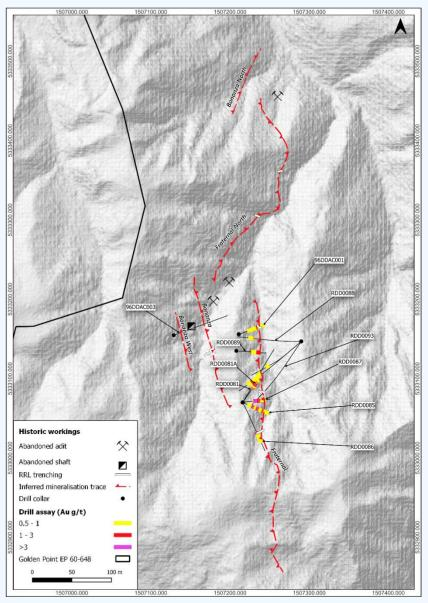


Auld Creek – 2km Au-Sb Zone







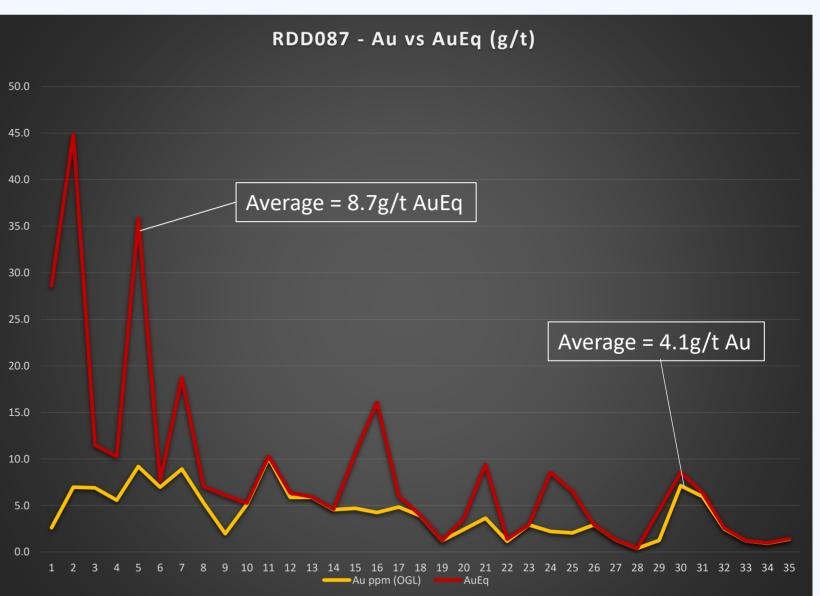


Auld Creek – RDD087: 12m @ 8.7g/t AuEq (true width)



From	То	Interval (m)	Au ppm (O	Sb (%) pXRF	AuEq
63	64	1	2.60	16.45	28.60
64	65	1	6.96	23.99	44.87
65	66	1	6.89	2.91	11.49
66	67	1	5.56	2.97	10.25
67	68	1	9.19	16.84	35.80
68	69	1	6.96	0.43	7.64
69	70	1	8.91	6.20	18.71
70	71	1	5.31	1.11	7.07
71	72	1	1.97	2.60	6.08
72	73	1	5.09	0.11	5.26
73	74	1	10.10	0.10	10.26
74	75	1	5.85	0.31	6.34
75	76	1	5.88	0.02	5.91
76	77	1	4.55	0.03	4.61
77	78	1	4.69	3.74	10.60
78	79	1	4.24	7.49	16.07
79	80	1	4.83	0.76	6.03
80	81	1	3.87	0.03	3.92
81	82	1	1.22	0.01	1.24
82	83	1	2.41	0.73	3.56
83	84	1	3.63	3.65	9.39
84	85	1	1.16	0.14	1.38
85	86	1	2.91	0.01	2.93
86	87	1	2.20	4.01	8.53
87	88	1	2.04	2.84	6.53
88	89	1	2.91	0.01	2.93
89	90	1	1.29	0.01	1.31
90	91	1	0.40	0.01	0.42
91	92	1	1.24	2.05	4.48
92	93	1	7.12	0.89	8.52
93	94	1	5.96	0.26	6.37
94	95	1	2.48	0.05	2.56
95	96	1	1.20	0.01	1.21
96	97	1	0.95	0.01	0.97
97	98	1	1.37	0.04	1.43
Average	Downhole	35m	4.11	2.88	8.66






Auld Creek – Trench FTTR001 (6m @ 15.8 g/t AuEq)



15

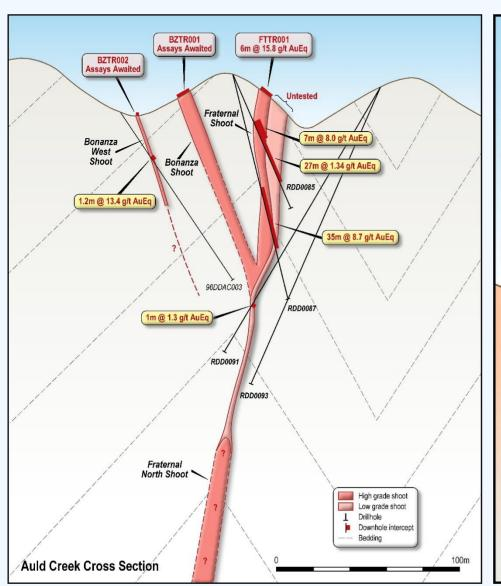
6m @ 8.9g/t Au, 4.4% Sb - 15.8 g/t AuEq

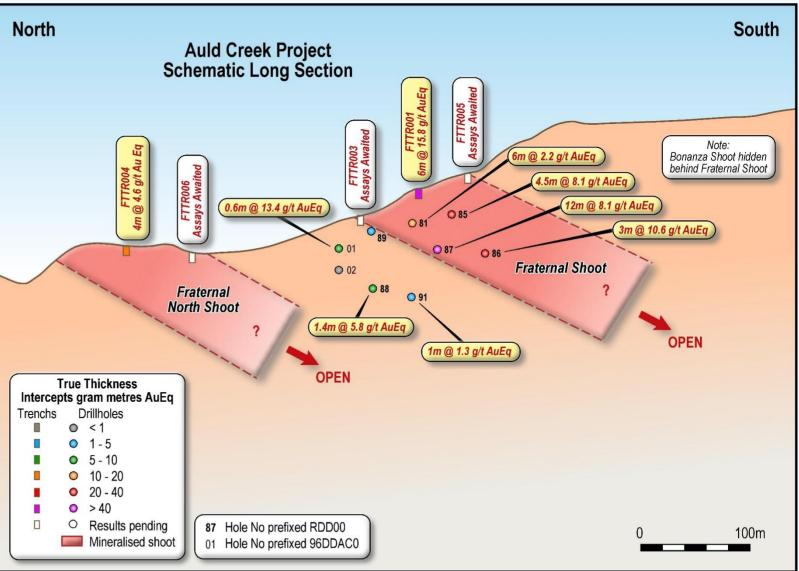


Gold equivalent formula ($AuEq = Au \ g/t + 1.58 \times Sb \ \%$) used by Mandalay Resources Ltd for the Costerfield mine (refer Mandalay Technical Report, 2022 dated 25 March 2022). The formula is based on a gold price of US\$1,700 per ounce, antimony price of US\$8,500 per tonne and metal recoveries of 93% for gold and 95% for antimony.

Auld Creek – 2km Mineralised Zone

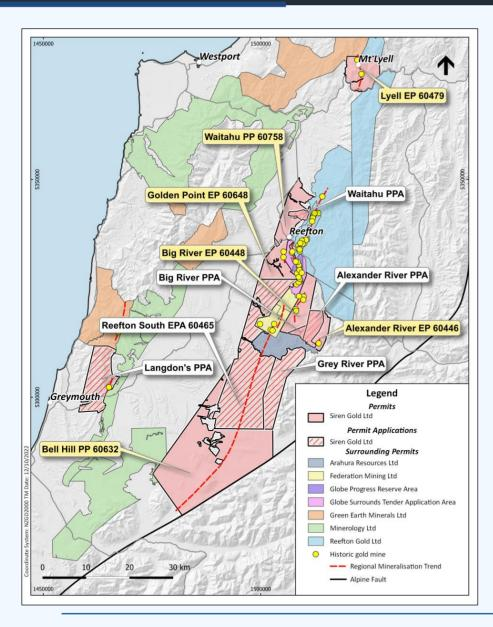






Langdons – New permit application

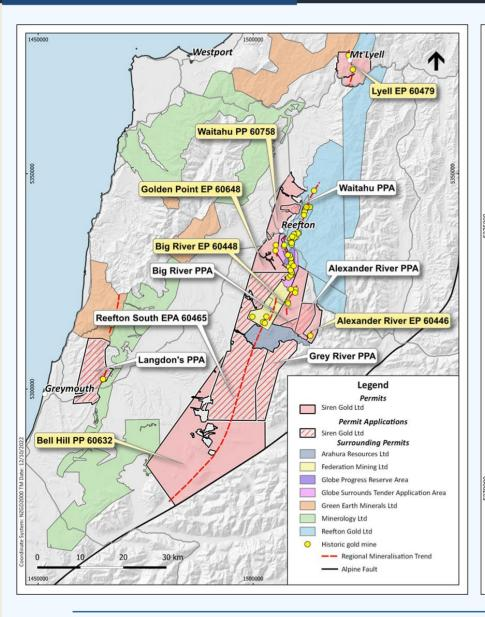


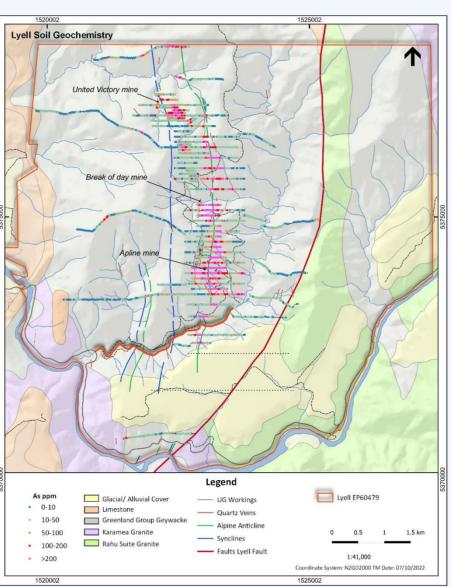


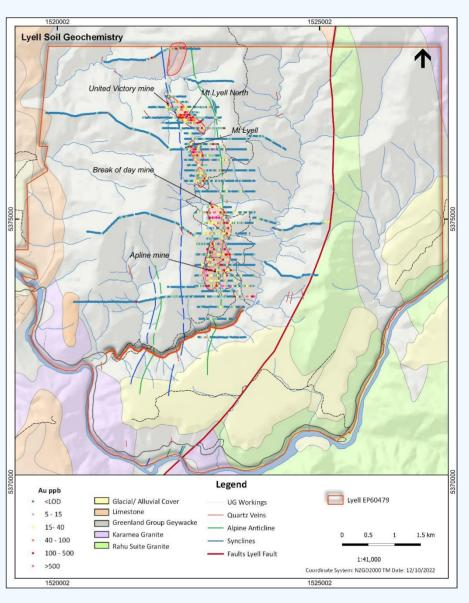
- The Langdons area contains a number of high-grade Au-Sb reefs ranging from 0.6 to 2.7m wide that were mined with a recovered grade of 60g/t Au. Early reported grades were up to 2,610g/t Au and 1,120g/t Ag.
- An outcrop of the Langdons Lode was sampled by Morgan in 1911 (8.8g/t Au and 14.1% Sb for 31g/t AuEq) and Dominion Laboratories in 1933. (89.9g/t Au and 64.1% Sb for 191g/t AuEq).
- Only one hole has been drilled in the area to date (in 1936) and it intersected the Victory Reef (1m @ 30g/t).
- Thin quartz veinlets with stringers of stibnite were also found at Langdons Reef and were reported to return "no less than two ounces of gold". Gold and arsenopyrite were also found in the wall rock, suggesting a similar As-Au relationship to that observed at Siren's Alexander River Project.
- Anomalous gold, stibnite and arsenic soil geochemistry have been found over a strike length of 500m to date.

Lyell – 4km Au Mineralised zone



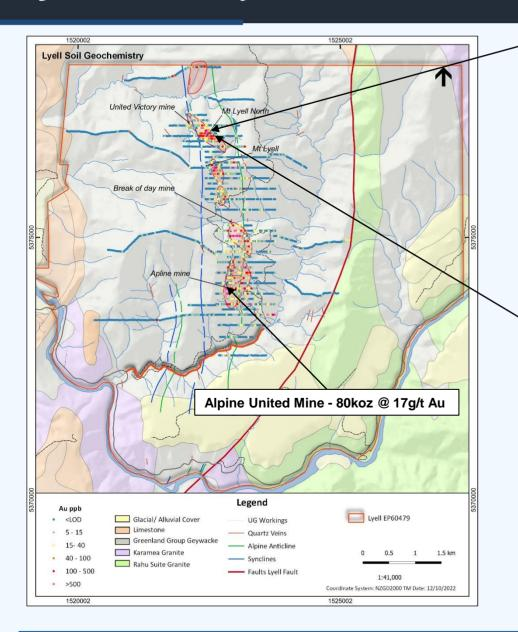






Lyell – Mt Lyell Trench Results



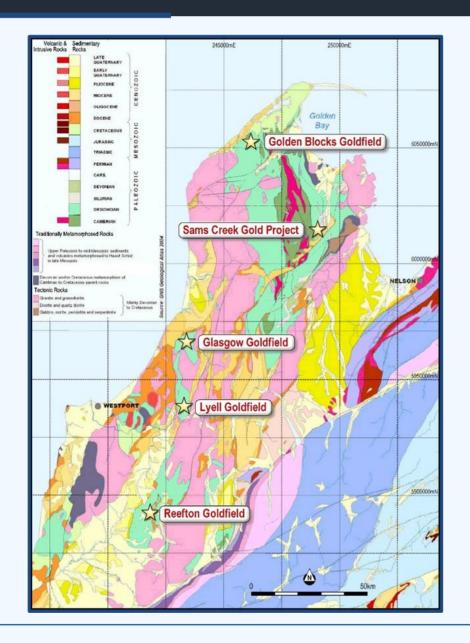


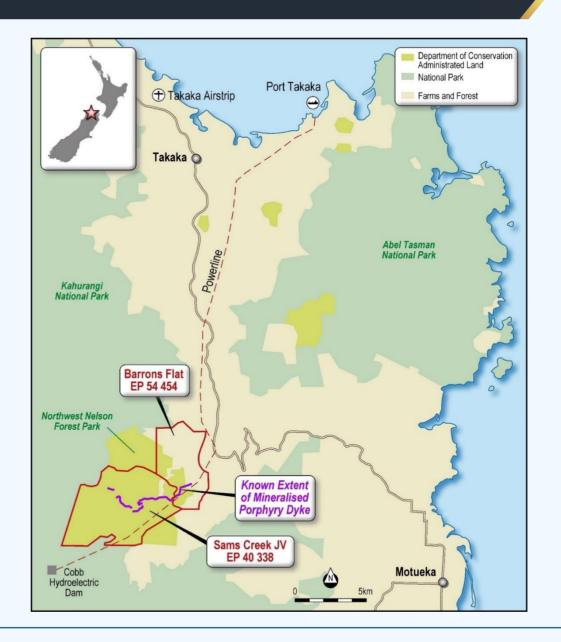
From	То	LYTR001 – Description	Au g/t	As ppm
0	1	Greywacke	0.05	192
1	2	Greywacke	0.7	563
2	3	Sandstone with minor disseminated AP and a 5-30cm grey qtz veins.	2.9	4,703
3	4	Sandstone with abundant disseminated AP and a 5-30cm grey qtz veins.	9.9	6,251
4	5	Sandstone with abundant disseminated acicular AP.	23.7	14,843
5	6	Sandstone with abundant disseminated AP and a 5-30cm grey qtz veins.	13.8	8,013
6	7	Sandstone with abundant disseminated AP and a 5-30cm grey qtz veins.		10,620
7	8	Sandstone with abundant disseminated acicular AP.	25.0	10,786
8	9	Sandstone with trace disseminated acicular AP.	2.4	3,175
9	10	Greywacke	0.13	179
		Weighted Average - 7m (2-9m)	13.8	8,341

From	То	LYTR002 - Description	Au g/t	As ppm
0	1	Greywacke	1.1	239
1	2	Sandstone with minor disseminated AP.	2.7	5,316
2	3	Sandstone with moderate disseminated AP.	4.8	8,902
3	4	Greywacke	0.5	1,538
4	5	Sandstone with abundant disseminated AP and a 80cm grey qtz vein.	29.7	15,929
5	6	Greywacke	5.9	880
6	7	Greywacke with fine sulphide.	0.1	86
7	8	Greywacke with white quartz vein no visible sulphide	5.8	60
		Weighted Average – 8m (0-8m)	6.3	4,118

Sams Creek Tenements

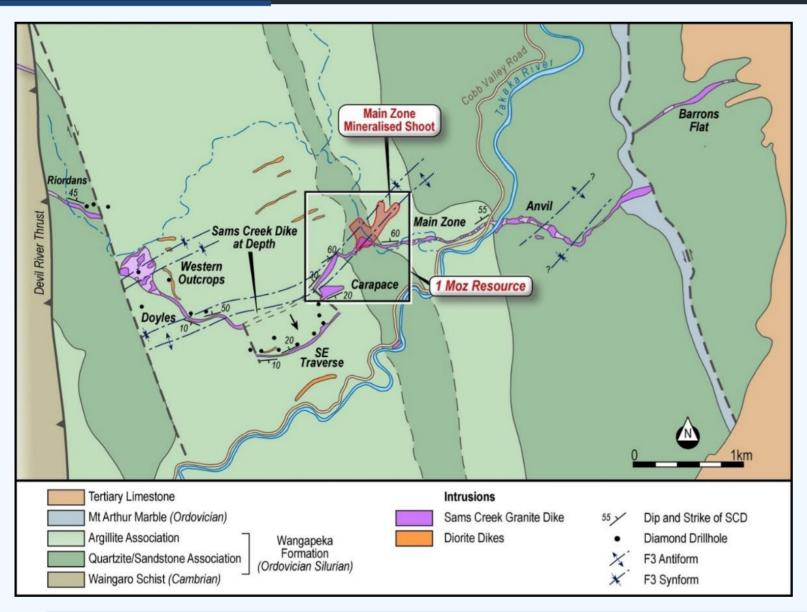


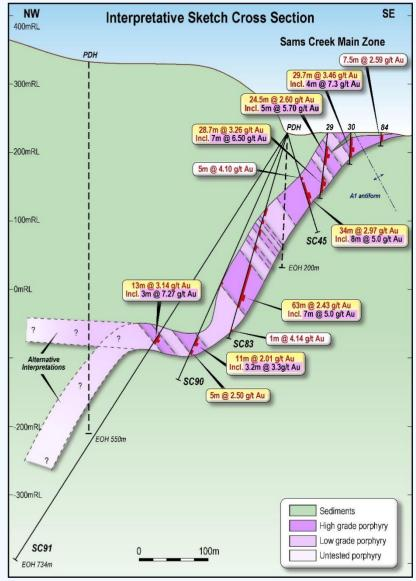




Sams Creek, New Zealand – 7km long mineralised dyke

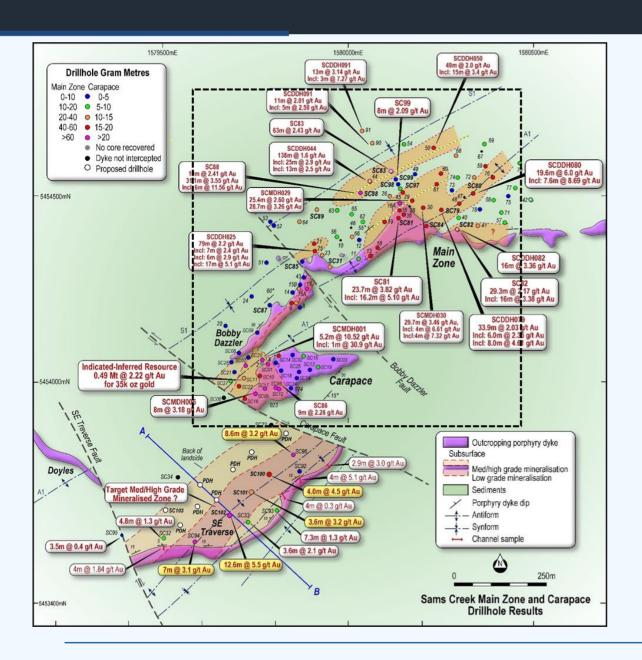






Sams Creek— SE Traverse to Main Zone





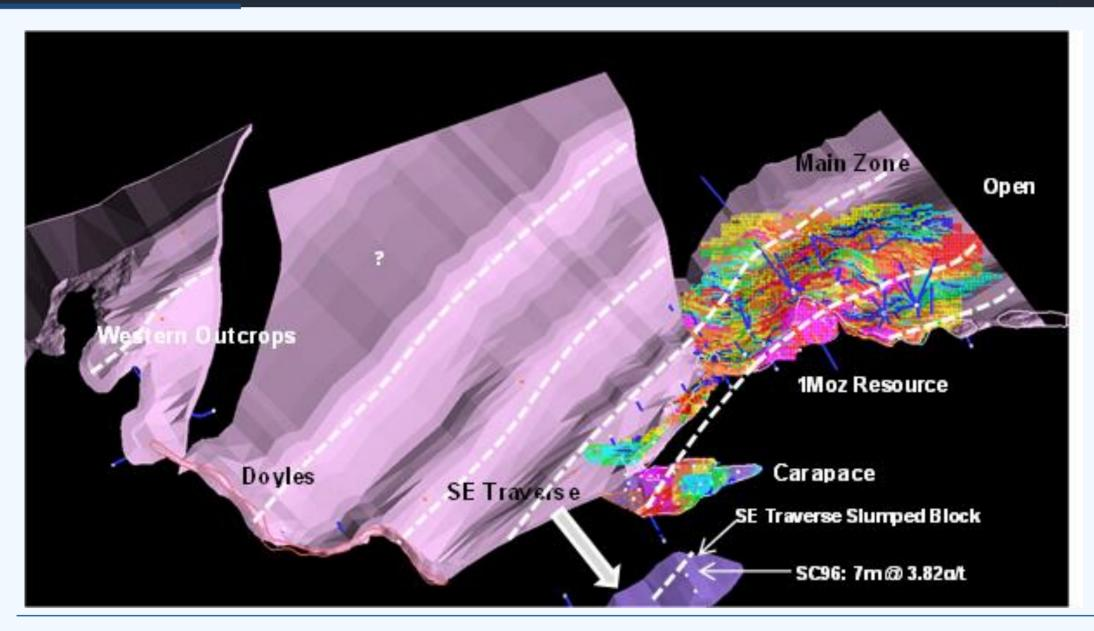
2013 Sams Creek Mineral Resource Estimate					
Category Tonnes (Mt) Grade (g/t Au) Contained Gold (k					
Indicated	5.0	2.48	402		
Inferred	2.5	2.33	187		
Total	7.5	2.43	588		

SE Traverse Significant Drillhole Intesections					
Hole ID	From (m)	To (m)	Interval (m)	Gold (g/t)	
SCDDH094	7.7	14.7	7.0	3.1	
SCDDH096	39.8	48.8	8.6	3.2	
SCDDH100	53.5	57.5	4.0	4.5	
SCDDH101	43.9	47.5	3.6	3.2	
SCDDH102	13.4	26.0	12.3	5.5	

Measured Group currently updating the MRE based on an underground mining scenario which is due to be completed in November 22.

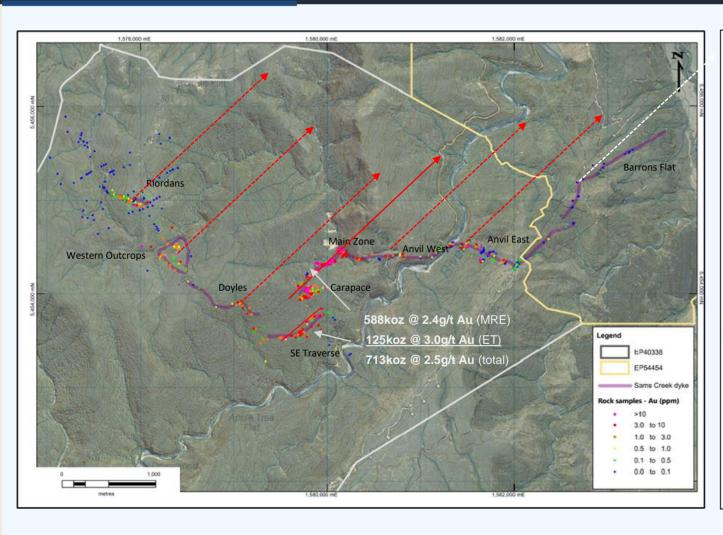
Sams Creek - Wireframe and Resource block model

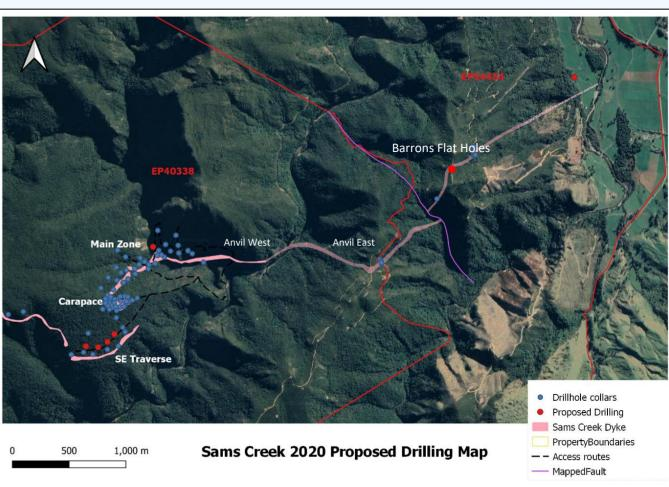




Sams Creek, 7km long dyke rock chips & drillholes





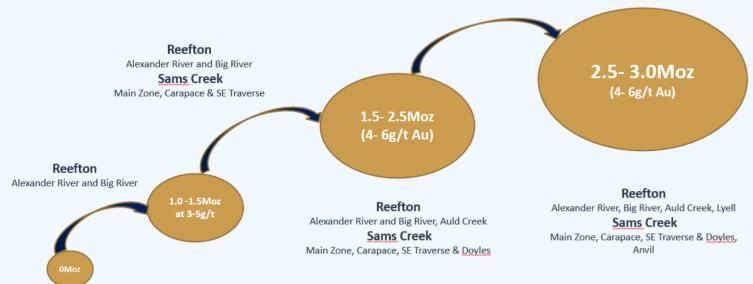


Siren Gold Summary - Next Steps



Siren Gold Combined Resource Estimate					
Project	Tonnes (Kt) Grade (g/t Au)		Contained Gold (koz)		
Alexander River					
Inferred	1,000	4.1	131		
Sams Creek					
Indicated	4,095	2.5	328*		
Inferred	2,047	2.3	153*		
Total	6,142	2.4	482*		
Total	7,142	2.6	613		

^{*}Depleted to reflect Siren's (81.9%) interest.



12 months

- Drilling over the next 12-24 months will focus on:
 - Alexander River
 - ➢ Big River
 - > Auld Creek
 - > Lyell
 - Doyles (Sams Creek)
- ➤ Met-testwork on Alexander, Big River and Sams Creek indicates that a gold recovery of approximately 90-92% could be achieved.
- Scoping study on a flow sheet centralised processing plant well advanced.
- ➤ investigating the use of advanced ore sorting beneficiation technologies to upgrade the Reefton and Sams Creek ores prior to trucking

Current

IPO

24 months

New Discovery







Paul Angus | Technical Director

T: + 61 (8) 6458 4200

E: pangus@sirengold.com.au

W: sirengold.com.au

ASX CODE: SNG

